# **PMF** locations

#### 1. Where are the classrooms?

Our Faculty (PMF), and especially the Biology department, is spread across Zagreb. Probably the biggest issue for Erasmus and young students is finding and locating all of the classrooms. Because it can be overwhelming for new students, student representatives decided to make this little system to help you find the lectures and practical courses.

The main locations of the Biological department are:

- a) Horvatovac
- b) Roosevelt square
- c) Square of Marko Marulić
- d) Botanical garden of Zagreb

Below we describe every location, how to get to it and how to find the classrooms.

This table lists all classrooms of the Biology department that you may require to find, according to their location. Keep in mind that classroom **BO6** is at Marko Marulić square, while other classrooms with the prefix B are at Roosevelt square!

Address	Classroom	Floor	
Horvatovac 102a	A1	High ground floor	
	A2		
	ZMB1	Left building, floor 1	
	ZMB2		
	ZMB3		
	ZMB seminar		
	VIJ (vijećnica)	Ground floor, left	
	BO1	Ground floor, right	
	BO2		
	BO3	Courtyard building, high ground floor	
	BO4	Courtyard building, high ground noor	
	D1		
	ZAF-LAB	Courtyard building, ground floor	
Roosevelt square 6	BO5	Floor 1, left	
	9P	Floor 1, right	
	Library	FIOOI 1, TIGHT	
	ZOO2	Floor 2, right	
	ZAF	Floor -1, left	
	EP	Floor -1, right	
	FIZ	Floor 3	
	PAG		
	8P1	Floor 1, left	
Marko Marulić square 20 (eastern building)	BIUS association		
	8P2	Floor 2, straight	
	BO6	Floor 2, left	

Botanical garden (from Runjaninova street)	8P3	Green roof building
	8P4	Green roof building
	VIR	Red roof building

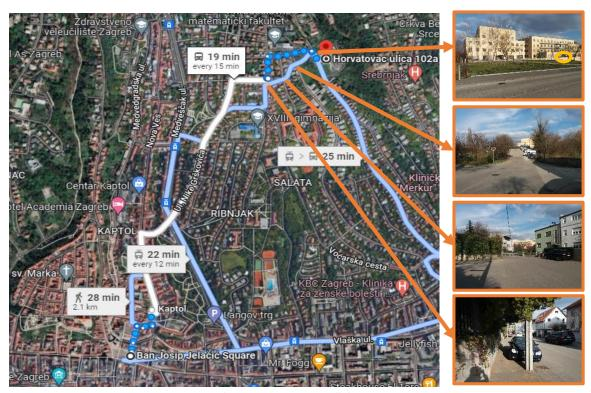
#### a. Horvatovac

At Horvatovac you will find buildings of the majority of our Departments, including Mathematics, Physics, Geology, Geophysics and Chemistry departments and Division of Molecular Biology. Most of the classrooms and laboratories Erasmus students will use at Horvatovac are located at Horvatovac 102a. Here, the Chemistry and Geology departments and the Division of Molecular Biology are located.

To get to Horvatovac from Ban Josip Jelačić square you will need to:

- Walk to Kaptol (towards the cathedral on the hill), and next to it you will find the bus station
- Take any bus (106, 201, 203, 226 or 238), except 105, because it has a different route
- Get off on the station called "Bijenička" (3rd station after Kaptol)
- Go into the small street "Ružičnjak" to the right of the bus station, which will lead you up a small hill (and beside a small recycling yard)
- Turn right and you will see the Chemistry building

This is a strange but faster path to the building.



**Fig. 1.** Route to Horvatovac from Ban Josip Jelačić square shown on google maps. Link:

 $\frac{\text{https://www.google.com/maps/dir/Ban+Josip+Jela%C4\%8Di%C4\%87+Square,+10000,+Zagreb/Horvatovac+ul.}}{+102a,+10000,+Zagreb/}$ 



Fig. 2. Pictures of the small street "Ružičnjak" you will walk through after getting off the bus



Fig. 3. Small hill before Chemistry building



**Fig. 4.** Front of the Chemistry building you will see after climbing the small hill. Have in mind you can only enter the building through the main entrance, seen on the right of the building in the circle.

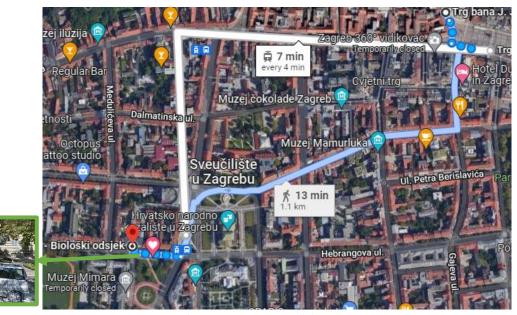
After entering the Chemistry building, you will need to find your classrooms. To help you with that we made this table with directions through the building.

Classroom	Directions
A1	Enter the Chemistry building through the main entrance (high ground floor)
A2	• In front of you, you will see a doorway and stairs that lead down to the lower floor,
	and to the right and left of the stairs are the classrooms
ZMB1	Enter the Chemistry building through the main entrance
ZMB2	Go left and walk to the end of the hallway, through the balcony, and to the other
ZMB3	building
ZMB	Walk further straight and climb the stairs up to the floor 1
seminar	On this floor you will find most of your laboratories for molecular biology

## b. Roosevelt square

To get to Roosevelt square from Ban Josip Jelačić square:

- You can take trams number 12, 13, 14 or 17
- Get off on the station called "Trg Republike Hrvatske"
- Walk into the Vjekoslav Klaić street left of the station (to the west)
- You will reach a big wooden door on your right



**Fig. 5.** Directions to Roosevelt square from Ban Josip Jelačić square with google maps. Link:

 $\frac{\text{https://www.google.com/maps/dir/Trg+bana+J.+Jela%C4\%8Di%C4\%87a,+Zagreb/PMF+-}{\text{+Biolo\%C5\%A1ki+odsjek,+Rooseveltov+trg+6,+10000,+Zagreb/}}$ 



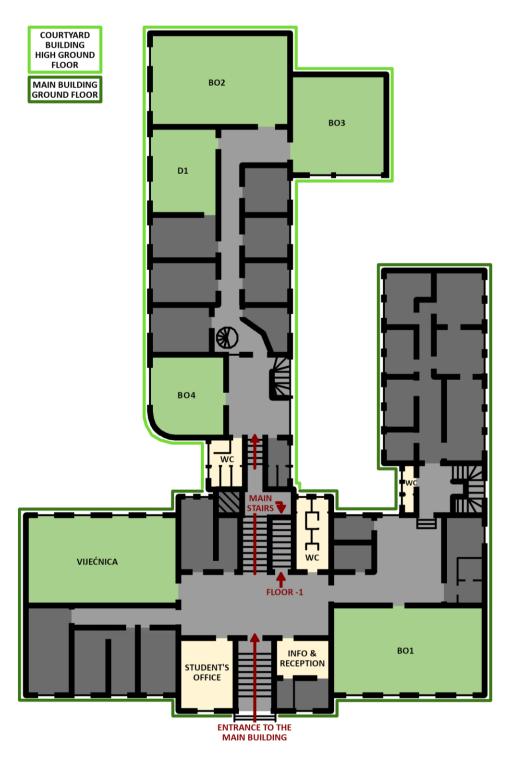
Fig. 6. Front of the Roosevelt building seen from google maps street view

This is the main building of the Biology Department. Here you will find:

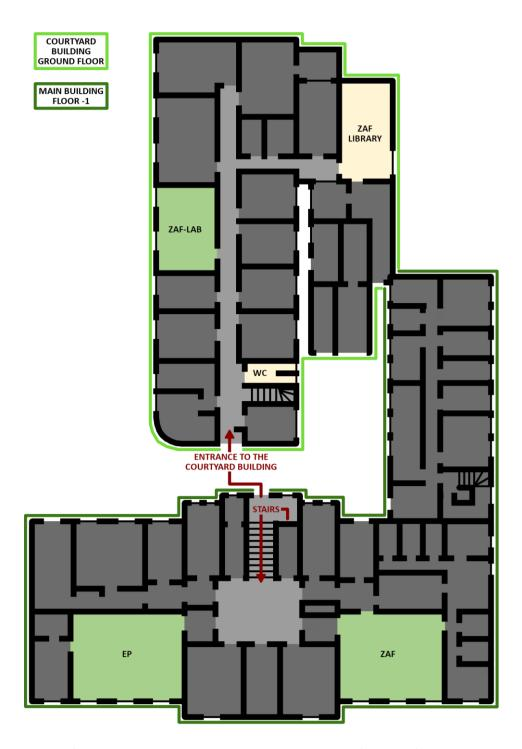
- Reception and info to ask any kind of questions you might have, like classroom location, how to find professors, whom to contact, etc.
- Student's office to get your faculty matters done, like signing and submitting papers, choosing certain classes, etc.

After entering the building, you will need to find your classrooms. To help you with that we made this table with directions inside the building.

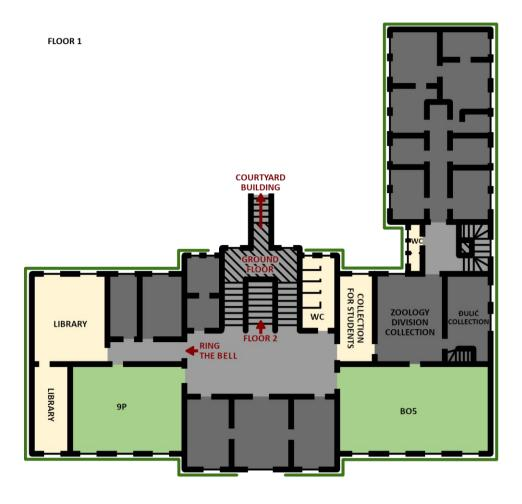
Classroom	Directions			
Reception	From the entrance, door immediately to the right is the reception			
Student's office	From the entrance, door immediately to the left is the student's office			
VIJ (vijećnica)	From the entrance, to the left wall, the door diagonal to the entrance is      "vijećnica"			
BO1	<ul> <li>From the entrance, turn right through a small corridor to an open area</li> <li>Classroom BO1 will be on your right</li> </ul>			
BO2	From the entrance, climb straight up the main stairs to the intermediate			
BO3	floor and continue straight, further ahead, down the stairs in the middle			
D1	<ul> <li>Follow the hallway all the way to the end and you will find laboratory D1, and classrooms BO2 and BO3</li> </ul>			
ZAF-LAB	<ul> <li>To the right of the main stairs, enter the hallway</li> <li>Walk down one set of stairs, exit right through the door, across to the courtyard building</li> <li>Walk straight ahead through the hallway and on the left you will find the laboratory ZAF-LAB</li> </ul>			
BO5	<ul> <li>Climb up the main stairs to the floor 2</li> <li>To your left the door further diagonal to the stairs is the classroom BO5</li> </ul>			
9P	Climb up the main stairs to the floor 2			
Library	<ul> <li>To your right, the door diagonal to the stairs is the laboratory 9P</li> <li>On the right wall, the door closer to the stairs is the way to library</li> <li>You need to ring a bell for the librarian to open the door for you</li> <li>Straight ahead through the hallway is the library</li> </ul>			
ZOO2	<ul> <li>Climb up the main stairs to the floor 3</li> <li>To your right, the door diagonal to the stairs is the classroom ZOO2</li> </ul>			
ZAF	To the right of the main stairs, enter the hallway			
EP	<ul> <li>Walk all the way down the stairs to the floor -1</li> <li>On the right wall, further from the stairs is the laboratory ZAF</li> <li>On the left wall, further from the stairs is the laboratory EP</li> </ul>			
FIZ	Walk all the way up the main stairs			
PAG	<ul> <li>On your right, you will see a small door leading to the top most floor</li> <li>Climb the stairs up and you will find the laboratories FIZ and PAG</li> </ul>			

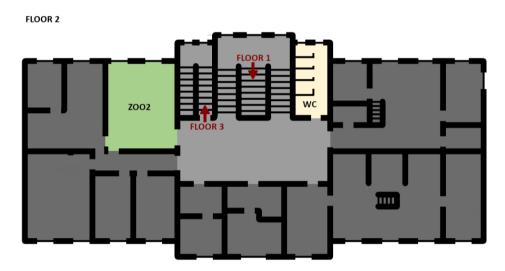


**Fig. 7.** Floorplan of the Biology department in Roosevelt square 6, ground floor of the main building and high ground floor of the courtyard building, with marked accessible hallways (light gray), classrooms and laboratories (green), and other rooms of interest for students (light yellow)

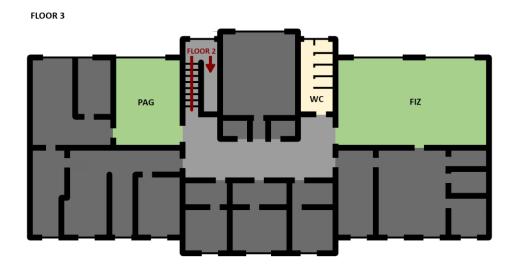


**Fig. 8.** Floorplan of the Biology department in Roosevelt square 6, floor -1 of the main building and ground floor of the courtyard building, with marked accessible hallways (light gray), classrooms and laboratories (green), and other rooms of interest for students (light yellow)





**Fig. 9.** Floorplans of the Biology department in Roosevelt square 6, floors 2 and 3 of the main building, with marked accessible hallways (light gray) classrooms and laboratories (green), and other rooms of interest for students (light yellow)



**Fig. 10.** Floorplan of the Biology department in Roosevelt square 6, floor 3 of the main building, with marked accessible hallways (light gray), classrooms and laboratories (green), and other rooms of interest for students (light yellow)

# c. Square of Marko Marulić

To get to Marko Marulić square from Ban Josip Jelačić square

- You can take trams number 12, 13, 14 and 17
- Get off on the "Vodnikova" station
- Take a short walk to the eastern building on the square

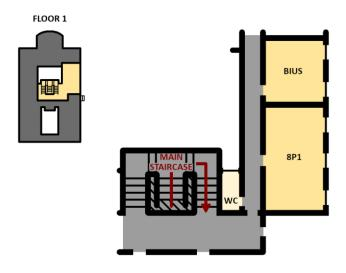


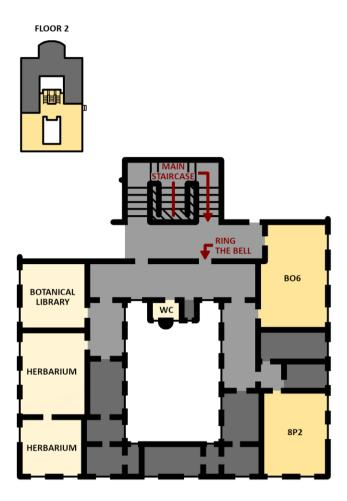
**Fig. 11.** Route to Marko Marulić square seen though google maps.

 $\frac{\text{https://www.google.com/maps/dir/Trg+bana+J.+Jela\%C4\%8Di\%C4\%87a,+Zagreb/Trg+Marka+Maruli\%C4\%87a}{\text{,+}10000,+Zagreb/}$ 

After entering the building, you will need to find your classrooms. To help you with that we made this table with directions inside the building.

Classroom	Directions
8P1	Climb up the main staircase to the floor 1
BIUS -	Turn left and enter the hallway
student	On your right you will find the classroom 8P1 and BIUS association room
association	
8P2	Climb up the main staircase to the floor 2
	• In front of you, you will see a door and if it isn't open, you need to ring a bell for
	someone to open it for you
	Go left, follow the hallway to the end, then turn left again into the small alcove
	The door to your right is the laboratory 8P2
BO6	Climb up the main staircase to the floor 2
	On your left, you will see the classroom BO6





**Fig. 12.** Floorplan of the Biology department in Marko Marulić square 20, floor 1 and 2, with marked accessible hallways (light gray), classrooms and laboratories (darker yellow), and other rooms of interest for students (light yellow)

### d. Botanical garden of Zagreb


To get to the Botanical garden from Ban Josip Jelačić square, there is no direct route by the trams, but you can either

To get to the Botanical garden laboratories, you will need to use the side entrance. It is located on the west side of the garden (right from the main entrance), in the "Runjaninova" street. Usually, you need to wait outside the buildings for someone to lead you to the laboratory.

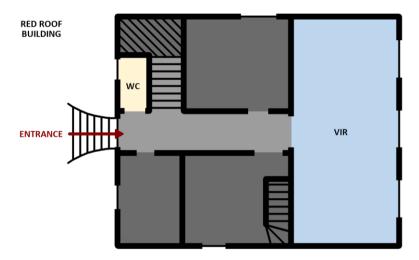


**Fig. 13.** Directions to Botanical garden of PMF seen on google maps Link:

https://www.google.com/maps/dir/Trg+bana+J.+Jela%C4%8Di%C4%87a,+Zagreb/Botani%C4%8Dki+Vrt+PMF-a,+Botani%C4%8Dki+Vrt,+Trg+Marka+Maruli%C4%87a,+Zagreb/



**Fig. 14.** Aerial view of the side entrance from "Runjaninova" street to the Biology Department buildings in the Botanical garden, seen on google maps. Circled is the location where students usually wait for someone to lead them to the laboratories. In the building with red roof is the VIR laboratory, and in the building with green roof are the laboratories 8P3 and 8P4.



**Fig. 15.** Floorplan of the Biology Department building in the Botanical garden (red roof building), with marked hallway (light gray), classroom and laboratory (blue), and other room of interest for students (light yellow)

#### 2. Extra: Where to eat?

As a student you will receive a student card also called "ixica". With that card you will be able to eat at all student cantinas ("menza") in Zagreb. You can find them all over the city, and they are listed on this link on google maps:

https://www.google.com/search?rlz=1C1FGUR hrHR757HR757&tbs=lf:1,lf ui:9&tbm=lcl&sxsrf=APq-WBsiBLsk5bNh-5hHz4OYPfRd4HpuQQ:1648497746060&q=menze+zagreb&rflfq

But, there are three closest ones to the Biology department buildings.

Address	Cantina	Time needed walking	
Horvatovac 102a	ZVO - MAT	Horvatovac	0 min
Vjekoslava Klaića 7	Odeon	Roosevelt	4 min
		Marulić	10 min
		Botanical garden	12 min
Savska cesta 25	Restoran Savska	Botanical garden	6 min
		Marulić	9 min
		Roosevelt	9 min